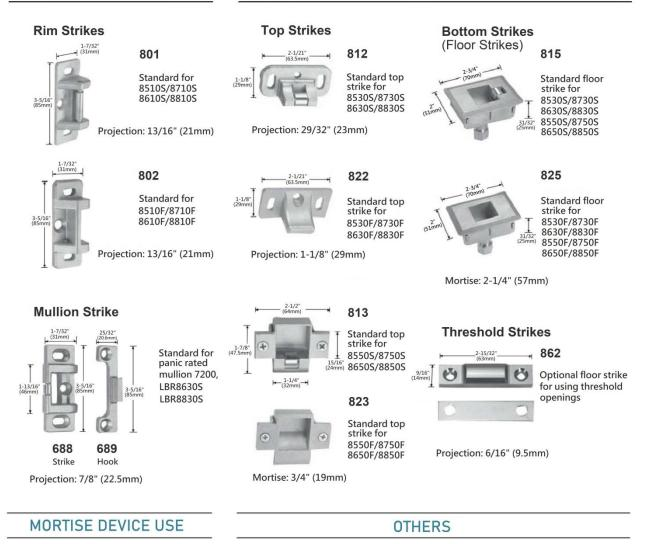


## **STRIKES**

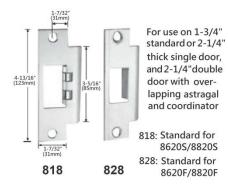
# FOR HEAVY DUTY EXIT DEVICES (SCREWS INCLUDED)

**RIM DEVICE USE** 

### SURFACE/CONCEALED VERTICAL ROD DEVICE USE




#### Mortise Strikes





### Double Door Strikes

#### Sex Nuts and Bolts (SNB)



 SNB – 1-3/4" thick door use (Standard door) SNB – 2-1/4" thick door use SNB – 2-1/2" thick door use